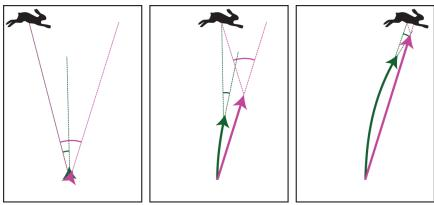
Prediction in goal-directed action Fiehler et al

- Prediction allows humans and other animals to prepare for future interactions with their environment. This is important in our dynamically changing world that requires fast and accurate reactions to external events.
- Knowing when and where an event is likely to occur allows us to plan eye, hand, and body movements that are suitable for the circumstances.
- Predicting the sensory consequences of such movements helps to differentiate between self-produced and externally generated movements.

ARVO. JOURNALS

From: Prediction in goal-directed action Journal of Vision. 2019;19(9):10. doi:10.1167/19.9.10



Keep extent to which one is aiming ahead of target constant by adjusting movement direction or adjusting movement speed

Figure Legend:

More ways in which interception could be controlled.

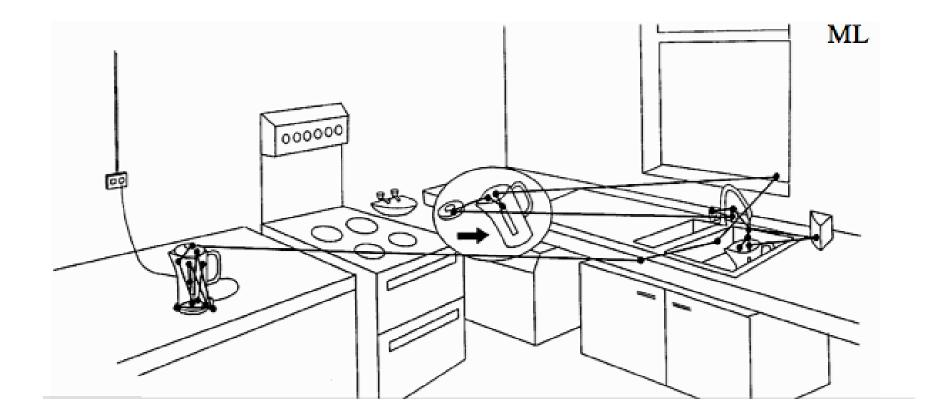
Efference copy as a form of prediction

- Imagine watching a train pass by. If you do not follow the train with your eyes, its image will sweep across the retina while the image of the context surrounding the train will not. If you do follow the train with your eyes, its image will be (more or less) stable on the retina, while the context's image will produce a motion sweep.
- How does the brain figure out when to attribute retinal motion to object motion and when to attribute it to movements of the eyes?
- Von Holst and Mittelstaedt (1950) proposed that when a motor command is sent to the muscles that move the eyes, a copy of the efferent signal is simultaneously sent to visual areas of the brain.

Vision for Manipulation

Jitendra Malik

Eye Movements while making a cup of tea Land, Mennie and Rusted (1999)



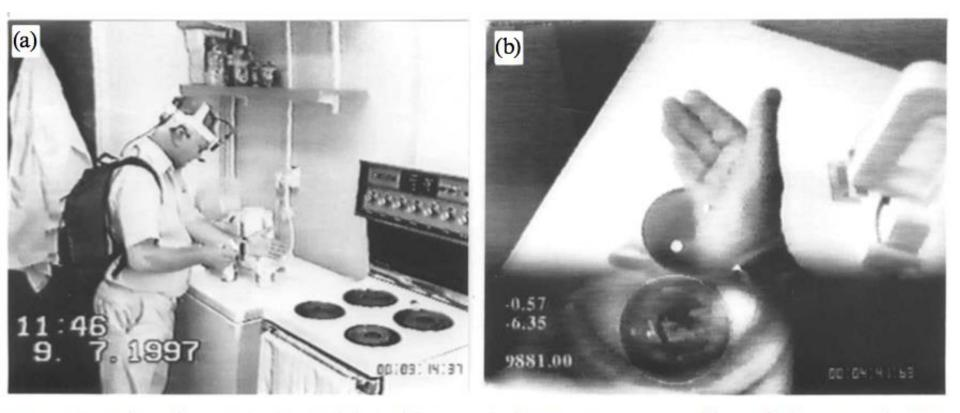
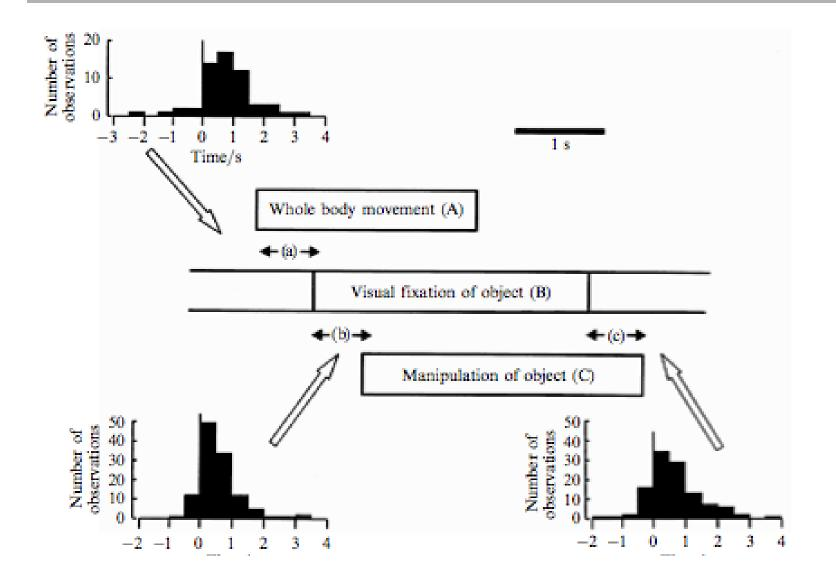


Figure 1. Prints from (a) the activity video, and (b) eye-movement video of the same instant, when the sweetener is dropped into the mug (3.14 on figure 3). The head-mounted camera and

This may be the first example of ego-exo video



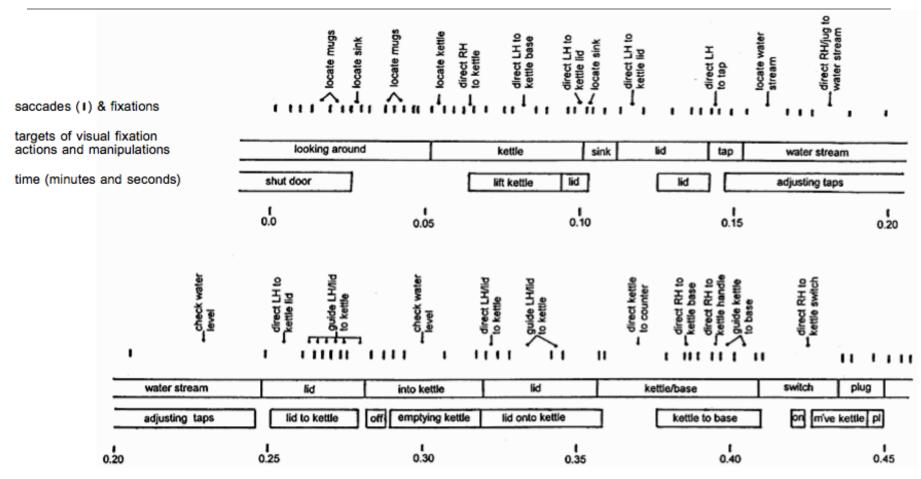


Figure 7. The specific roles of individual fixations in the first level-2 subtask ('fill the kettle') shown in figure 3. The pattern of saccades and intervening fixations are shown, and labels are

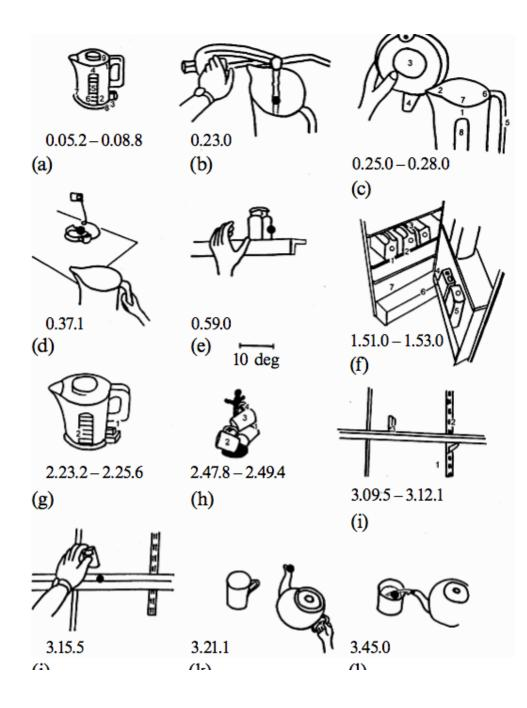


Figure 8. Examples of fixation patterns drawn from the eye-movement videotape. Sequences of successive fixation positions are indicated by numbers on the figures, and single fixations by single black dots. Numbers beneath each figure refer to timings in figure 3. 10 deg scale in centre applies to all figures. (a) Initial examination of kettle. (b) Tap control via water stream. (c) Fitting lid to kettle (drawing made at fixation 4). (d) Moving kettle to base: base is fixated. (e) Hand being directed to the tea-caddy. (f) Search around the inside of fridge 2. The teamaking milk is located at fixation 5. (g) Fixations checking the switch and gauge of the kettle when waiting for it to boil. (h) Selecting a mug. Hand goes to fixation 4. (i) Relocating sweetener prior to use requires 3 fixations. Sweetener last seen 68 s earlier. (j) Replacing sweetener 5 s after (i). Location on shelf is fixated first. (k) Swirling teapot: checking spout. (1) Pouring tea: receiving vessel fixated.

Eyes are directed towards where information that will be useful in the near future is likely to be found

- This has been demonstrated for various everyday tasks such as making tea (Land, Mennie, & Rusted, 1999), making a sandwich (Hayhoe, Shrivastava, Mruczek, & Pelz, 2003), walking (Matthis, Yates, & Hayhoe, 2018) and driving (Land & Lee, 1994; Wilkie & Wann, 2003). It has also been demonstrated for more specialized activities such as reading the score when playing music (Furneaux & Land, 1999).
- In all these cases, gaze precedes and guides movements of the arm or leg. Similar eye movements guide tasks that do not involve such movements. For instance, when reading (Rayner, 1998), searching for an object (Eckstein, 2011), or identifying faces (Peterson & Eckstein, 2013), observers move their eyes to where they anticipate to find the most relevant information at each moment. In general, people anticipate when they will need certain information




Ilya Repin, An Unexpected Visitor, 1884.





Free examination.



Estimate material circumstances of the family



Give the ages of the people.



Surmise what the family had been doing before the arrival of the unexpected visitor.




Remember the clothes worn by the people.

4

5

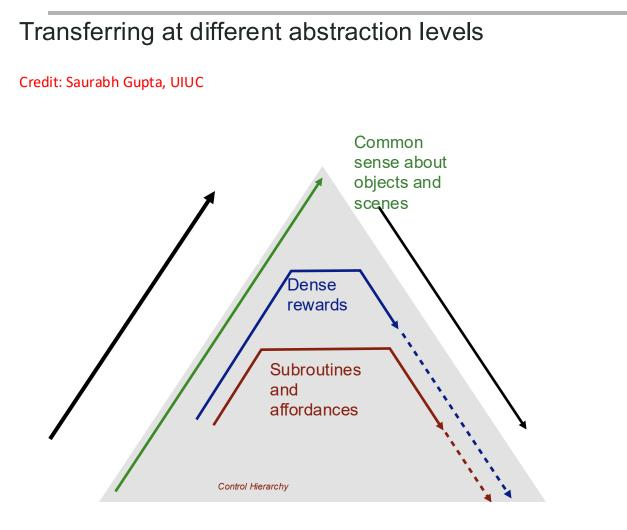
2

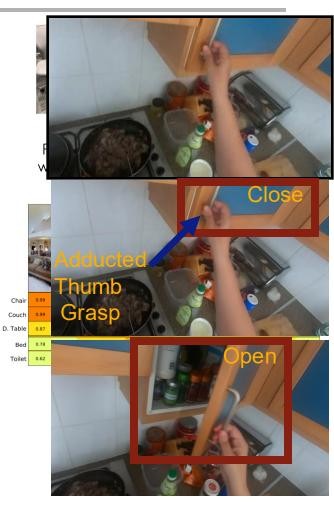


Remember positions of people and objects in the room.



Estimate how long the visitor had been away from the family. 3 min. recordings of the same subject





Human Hands in Egocentric Videos are Informative



- 1. Attending to hands localizes and stabilizes active objects.
- 2. Hands show where all we can interact in the scene.
- 3. Analyzing hands reveals information about objects: their state and how to interact with them.

Slide credit: Saurabh Gupta

Interactive Object Understanding



Learn through observation of **human hands** interacting with the world.


Goyal et. al. Human Hands as Probes for Interactive Object Understanding. CVPR 2022

Imitation Learning for Robot Manipulation







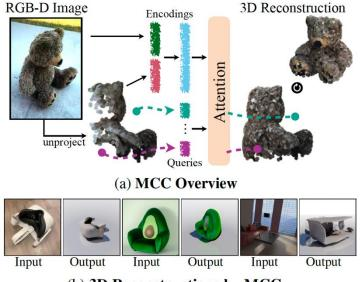


Reconstructing Hand-Held Objects in 3D Jane Wu, Georgios Pavlakos, Georgia Gkioxari, Jitendra Malik <u>https://arxiv.org/abs/2404.06507</u>



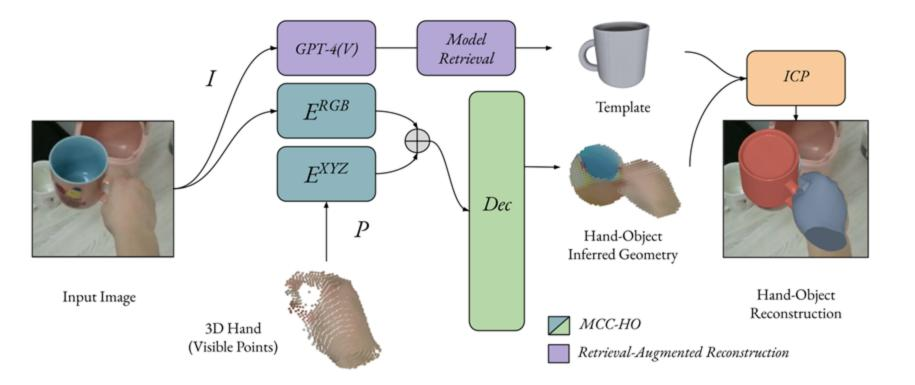
Builds on two previous foundation models : HaMeR (Berkeley) and MCC (Meta)

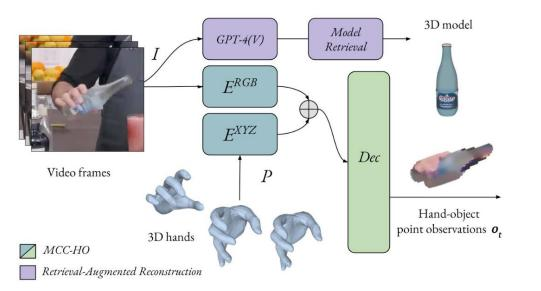
Multiview Compressive Coding for 3D Reconstruction CY Wu, J Johnson, J Malik, C Feichtenhofer, G. Gkioxari

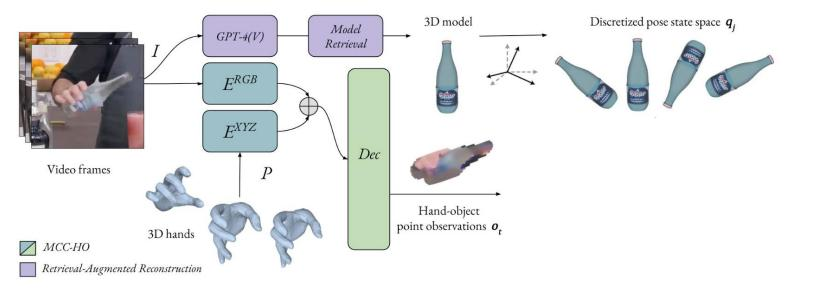


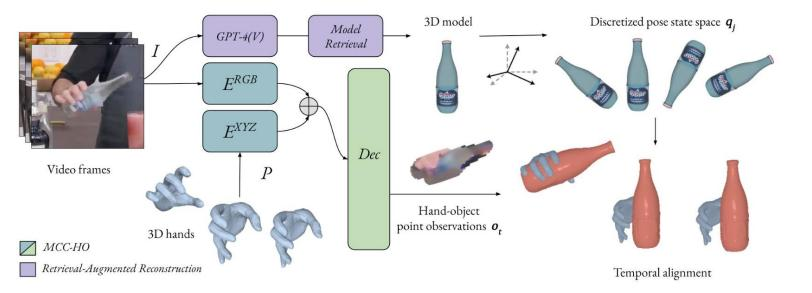
(b) **3D Reconstructions by MCC**

Figure 1. **Multiview Compressive Coding (MCC).** (a): MCC encodes an input RGB-D image and uses an attention-based model to predict the occupancy and color of query points to form the final 3D reconstruction. (b): MCC generalizes to novel objects captured with iPhones (left) or imagined by DALL·E 2 [47] (middle). It is also general – it works not only on objects but also scenes (right).











DexYCB

Inferred Point Clouds

	F-5 (†)	F-10 (†)	CD (\downarrow)	F-5 (†)	F-10 (†)	$CD(\downarrow)$	F-5 (†)	F-10 (†)	CD (\downarrow)
HO [24]	0.24	0.48	4.76	0.03	0.06	49.8	0.28	0.51	3.86
IHOI [90]	-	-	-	0.13	0.24	23.1	0.42	0.70	2.7
MCC-HO	0.36	0.60	3.74	0.15	0.31	15.2	0.52	0.78	1.36
Table 2: We compare our method, MCC-HO, to prior works on held-out test images									

MOW

HOI4D

Table 2: We compare our method, MCC-HO, to prior works on held-out test images from DexYCB, MOW, and HOI4D. Chamfer Distance (cm²) and F-score (5mm, 10mm) are reported.

Comparison to prior work. Chamfer Distance (cm²) and F-score (5mm, 10mm).



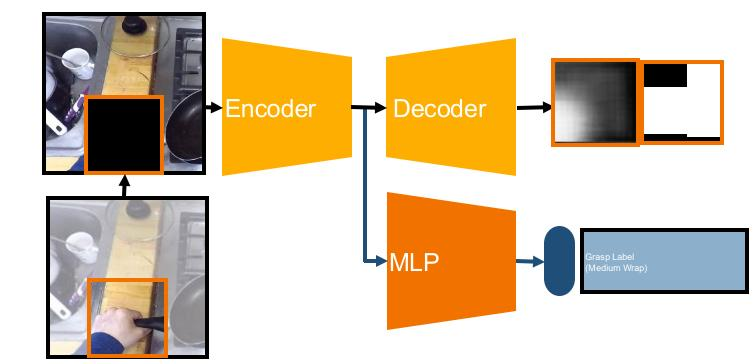


A,B) Learning Object Affordances




A,B) Learning Object Affordances





Learning Object Affordances: Results



Learning Object Affordances: Results



Interactive Object Understanding



C) What happens when we do? (the cupboard opens to reveal condiments)

Learn through observation of **human hands** interacting with the world.

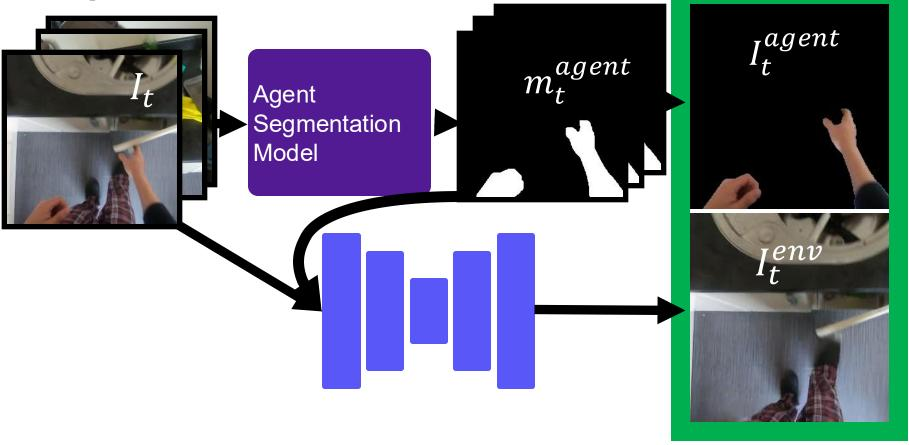
Slide credit: Saurabh Gupta

Look Ma, No Hands! Agent-Environment Factorization of Egocentric Videos

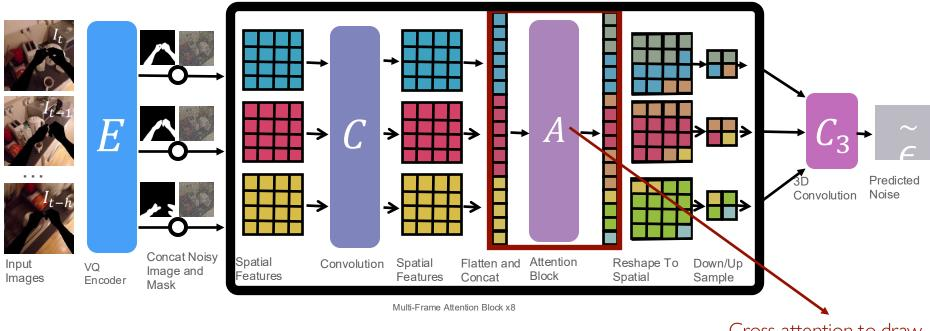
• Matthew Chang, Aditya Prakash, Saurabh Gupta



Agent-Environment *Factored* Representations



Video Inpainting Diffusion Model (VIDM)



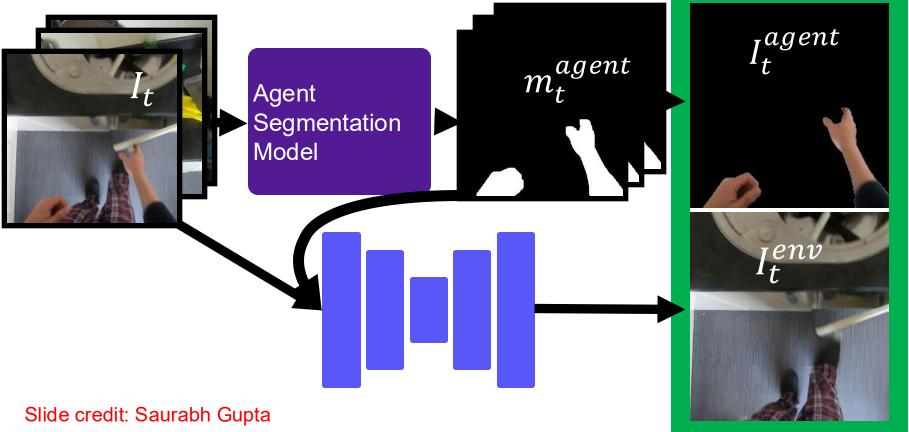
Cross-attention to draw from previous frames



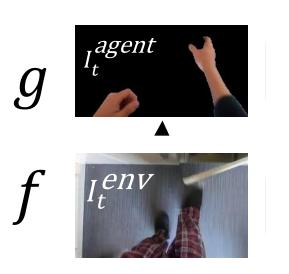


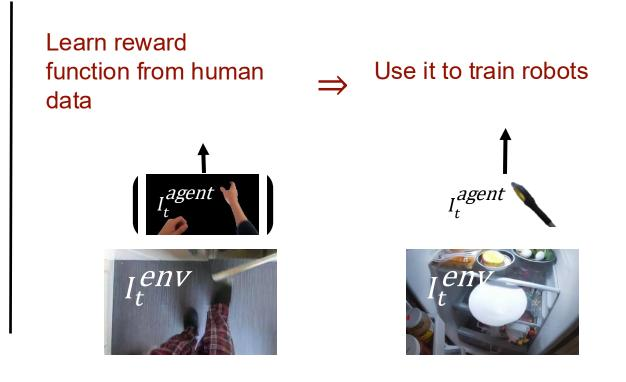


Agent-Environment *Factored* Representations




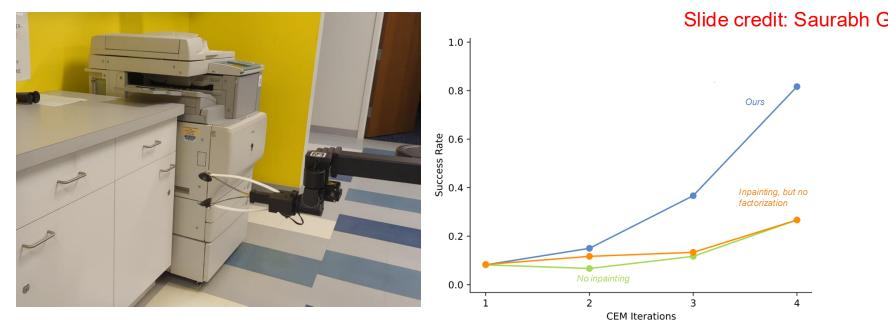
Using the Factored Representations





Slide credit: Saurabh Gupta





Affordances from Human Videos as a Versatile Representation for Robotics

Shikhar Bahl*1,2 Ru

Russell Mendonca*1

Lili Chen¹ Unnat Jain^{1,2}

Deepak Pathak¹

¹CMU ²Meta AI



Learning Visual Affordances

Deployment on Robot

Figure 1. We leverage human videos to learn visual affordances that can be deployed on multiple real robot, in the wild, spanning several tasks and learning paradigms. Videos available at https://vision-robotics-bridge.github.io/.

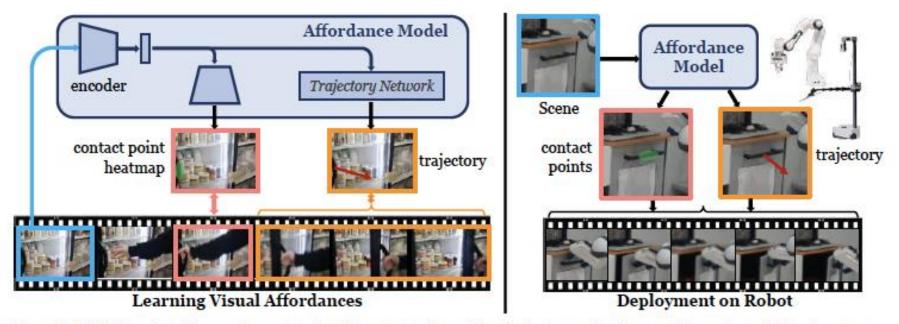


Figure 2. VRB Overview. First, we learn an actionable representation of visual affordances from human videos: the model predicts contact points and trajectory waypoints with supervision from future frames. For robot deployment, we query the affordance model and convert its outputs to 3D actions to execute.